

# TILLER TRACTOR DRAWN AERIAL

WWW.ROSENBAUERAMERICA.COM



# TILLER

#### TRACTOR DRAWN AERIAL







# HOT-DIP GALVANIZED CORROSION PROTECTION

The ultimate in corrosion resistance, hot-dip galvanized chassis frame rails, torque box, outriggers, and aerial. Warrantied for 25 years.



## SMOOTHEST OPERATING AERIAL ON THE MARKET

The Smart Controls prevent fast takeoffs and hard stops even with a quick release of the single joystick controller.





#### **BUILT TO LAST**

As aerials are a major investment, Rosenbauer designs for dependability, longevity, and serviceability. From the standard hot-dip galvanized torque tube and outriggers which prevent corrosion in hidden areas, and optimal galvanized ladder sections for the ultimate in corrosion protection, to the three-piece swivel for ease of service, Rosenbauer aerials are engineered and tested to stay in service for many years to come.



#### 115' GROUND LADDER STORAGE

Our standard galvanized torque box will accommodate 115' of ground ladders, giving you an ISO certification.







# 360° DEGREE OPERATIONS EVEN ON THE SHORT-JACKED SIDE

The Rosenbauer SMART Aerial system continually monitors the operations of the aerial-allowing for safe operations of the aerial even over a short-jacked outrigger.



# EASY CAB ALIGNMENT FOR TILLERMAN

Neon green illumination down the center of the aerial assures the tillerman that he's perfectly aligned.





#### **CUSTOMIZED EQUIPMENT STORAGE**

Our compartments are completely customizable to ensure your truck will be a perfect fit for your department's operational and organizational needs.



## TILLER

#### TRACTOR DRAWN AERIAL



## **VERSATILITY**

Rosenbauer takes prides themselves in providing options to fit every department's needs. You have the choice of NFPA compliant sliding or slam tiller cab doors.



Safety is paramount. That's why Rosenbauer offers safety equipment, including a tillerman trainer's seat on every truck, providing extra security during training by allowing an experienced tillerman to sit right next to the trainee.







#### **PERFORMANCE TESTED**

Rosenbauer's tiller cab is compliant to 2016 NFPA 1901 and SAE J2422, Cab Roof Strength Evaluation Quasi-Static Loading Heavy Trucks.







#### **ENGINEERED FOR SAFETY**

Egress is engineered to shorten the overall Length.








Rotate, retract, and lower the aerial into the stowed position using the aerial auto bedding button. The momentary autobedding switch automatically beds the aerial when it's within 20 degrees left or right of the ladder bed, less than 20 percent extended, and less than 20 degrees elevated, assuring the tillerman's cab will be fully protected from accidental collision.



Whether you prefer a more traditional or contemporary truck, Rosenbauer offers the ability to build your aerial with or without a pre-piped waterway.



#### ADDITIONAL OPTIONS





# IDLE REDUCTION MADE EASY

Rosenbauer's GREEN Star Idle reduction system shuts down the chassis engine when the fire pump is not engaged or aerial operations are underway. Triggers an APU which uses 1/4 the fuel, thus saving costs and lowering emissions.



Our in cab Clean Air re-circulation air scrubber reduces carcinogenic toxins including, large particulates and VOCs, with a 50% reduction of VOCs in 2 minutes and 80% in 5 minutes. Can be included in new builds or retrofit.



You'll find the pump for every need with our full-line of proprietary pumps.

We are the only manufacturer to engineer, and manufacture our own state-of-the art pumps, which are smaller and lighter with bronze and stainless steel pump hosing options available.



#### WIRELESS RADIO REMOTE

The wireless radio remote is the most versatile remote on the market. The remote allows the operator to have full 360 visualization for both set-up and operations of the aerial, monitor, and outriggers. The remote continually transmits and receives information keeping, the operator fully informed of the status of the aerial. Lit for night-time operation and able to function up to 500 feet away from the truck, our wireless radio remote is the safest and most intuitive in the industry.

#### SINGLE JOYSTICK OPERATION

This is the next level of operational control for aerials. The single joystick provides intuitive aerial operations with the use of only one hand; the operator can control all three

functions simultaneously. Left to right control of the aerial is now left to right movement of the joystick, and all your attention can be on proper placement.

#### SAFEST AND SMARTEST AERIAL ON THE MARKET

CAN-bus technology continually monitors the This technology also reduces aerial set-up of the truck, including but not limited to, extension, rotation, elevation, outrigger placement, and aerial tip load.

whiplash with built-in soft starts and stops to protect the aerial and the structures around it.



#### PROTECT YOUR PURCHASE

The Viper's advanced CANbus electronic system not only prevents the aerial from damaging the cab and body but also any additional items protruding off the cab and body.



#### FIRST IN SERVICEABILITY

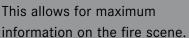
Keeping trucks in service is our number one goal, that is why we do our best to use products that are available on the market and are not proprietary to Rosenbauer. An aerial service tool is also available for quick and easy diagnostics of the CAN-bus system.



Case not included

#### INFORMATION OVERLOAD

The Rosenbauer Aerial SMART Screen provides a full range of information, from aerial and outrigger placement to operational parameters based on truck set up, to chassis diagnostics. The screens are provided at all major operational stations including the outrigger location. This allows for maximum





24/7 EMERGENCY ASSISTANCE REGULAR SERVICE SHOULD BE
SCHEDULED WITH YOUR LOCAL ROSENBAUER DEALER TOSENBAUER

# ROSENBAUER VIPERTILLER

#### FIREFIGHTERS' WEAPON

Giving firefighters the right weapon means making safety a top priority. We've incorporated the latest technology to automate safety systems and simplify operations. You can rely on your Rosenbauer Viper™ Aerial to make sure everyone goes home.



#### VIPERTM TILLER PERFORMANCE

LADDER REACH	100' Vertical Reach
PAYLOAD CAPACITY	500 lbs Wet and Dry
WATERWAY	1250 GPM
ICE RATING	1/4"
BELOW GRADE OPERATIONS	10°
AERIAL CONTROLS	Electric-Over-Hydraulic (SMART Controls)
STABILIZER SPREAD	13'6" - 15'6"
STABILIZER	2 Front Out and Down
APPARATUS BODY	FX, EXT, CT, FL
WATER TANK	300 Gallons
FIRE PUMP	Flow Rates up to 2000 GPM
AERIAL CORROSION WARRANTY	25 Years on galvanized parts




#### THIRD-PARTY TESTING

All of our aerials must undergo testing by an independent third-party testing company to ensure you get the safest piece of equipment possible.



#### THREE-PIECE SWIVEL

Our durable, modular design enhances serviceability of your aerial, reducing costly swivel repairs and allowing quick turn around to keep your truck in service.





#### STURDY STEEL CONSTRUCTION

Aerials come in one of two ways, hot-dip galvanized steel or painted steel. Hot-dip galvanized steel gives maximum protection against corrosion, making your aerial virtually maintenance free. We dip the entire aerial section and coat the tubing inside and out. Painted steel aerials have great appearance and strength. Either way, you get great value.

All of our aerials are built with 70k and 100k material.



#### **BUILT TO LAST**

As aerials are a major investment, Rosenbauer designs for dependability, longevity, and serviceability. From the hot-dip galvanized torque tube, outriggers, aerial, and frame rails which prevent corrosion in hidden areas, and the technologically advanced SMART aerial for the safest aerial operations, to the three-piece swivel for ease of service, Rosenbauer aerials are engineered and tested to stay in service for many years to come.



#### **FULL AERIAL WATERWAY**

Only tiller available with a full aerial waterway.



#### **AERIAL FINISH OPTIONS**

- Painted Full Aerial
- Hot-Dip Galvanized Full Aerial
- Painted Hot-Dip Galvanized Full Aerial
- Galvanized Painted Base with Galvanized Only Sections

#### WATERPAN LATCH

The water pan latch position indicator helps prevent damage to the aerial by showing if the water pan is in water or rescue mode. Green backgrounds show position is detected and the is safe to operate. Red background, question mark, or yellow flashing warning show pan position is unknown, and the water pan latch needs to be reengaged.







# ROSENBAUER TILLERS

### **TRACTOR DRAWN AERIALS**





ROSENBAUER GROUP



ROSENBAUERFIRE

**O ROSENBAUERUS** 

Rosenbauer South Dakota, LLC

100 Third Street Lyons, SD 57041 605.543.5591

Rosenbauer Minnesota, LLC

5181 260th Street Wyoming, MN 55092 651.462.1000 Rosenbauer Motors, LLC

5190 260th Street Wyoming, MN 55092 651.462.1000

Rosenbauer Aerials, LLC

870 S Broad Street Fremont, NE 68025 402.721.7622

ROSENBAUERAMERICA.COM | INFO@ROSENBAUERAMERICA.COM



